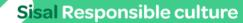


First Half Results 2021

Ended June 30, 2021



Agenda

Agenda

- Gaming Business Update
- 2 Financial Results
- 3 Q&A

Speakers



Emilio Petrone
Sisal Group CEO \ Mooney Group CEO




Francesco Durante
Sisal CEO



Roberto di Fonzo Sisal CFO

Agenda

- Gaming Business Update
- 2 Financial Results
- 3 Q&A



Key Highlights

In the First Half 2021 business performance reflected some important events.

Lockdown restrictions extended until the end of May Macroeconomic environment slightly improved 3 **Very positive Online Market performance**

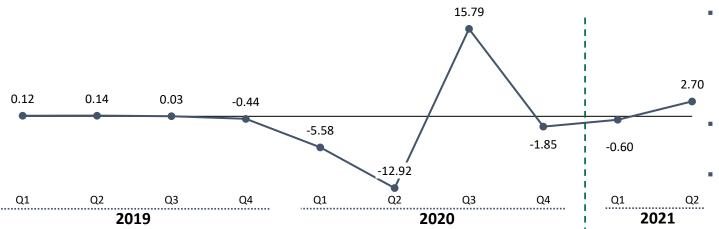


- The lockdown's second wave, introduced in Italy from November 6 2020, was extended until the end of May 2021, and the gradual business restart was allowed during the month of June.
- In Morocco the curfew was anticipated at 8pm during Ramadan period. In the month
 of June the situation went back to normal.
- In Turkey there were stricter restrictions imposed by the Government through the full-day closing for the most of retail shops in place from end of April till mid of May.



Macroeconomic environment slightly improved

Italian GDP growth – Quarterly variation [2019-2021 Q1; %]



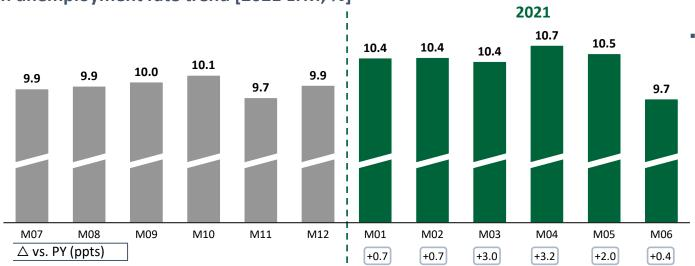
After a stable GDP in 2019, in 2020 the trend impacted by the material shocks due to Covid-19, particularly relevant in Q1 and Q2, with recovery in Q3 and still negative in Q4, due to the lockdown 2nd wave.

In Q2 2021 there was a significant recovery vs. previous quarter

Preliminary estimates project GDP in 2021 approx. at 4.6%, 4.7% in 2022 and 2.1% in 2023.

Source: Istat – Quarterly economic accounts





 In June 2021, unemployment rate at 9.7% (+0.4 p.p.vs p.y.)

Source: Istat – Unemployment rates, monthly data

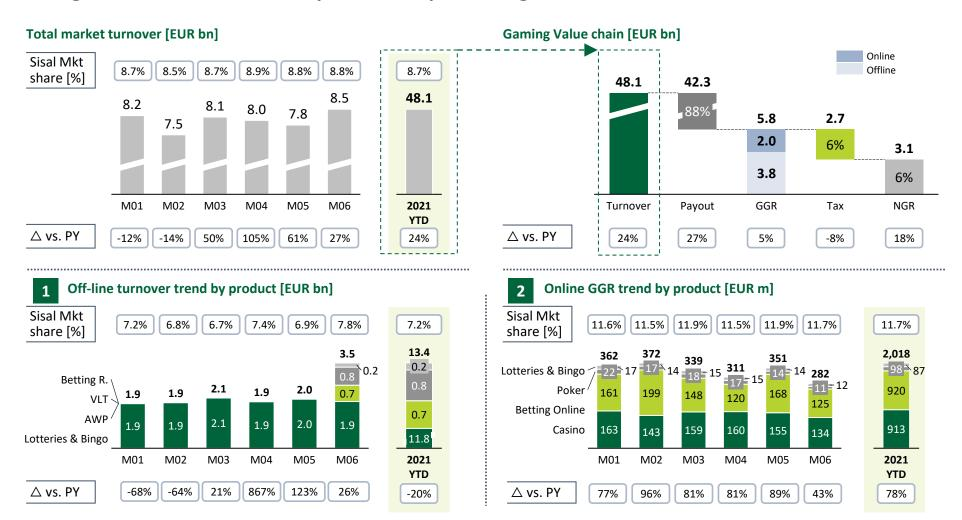
Sisal Responsible culture

10/09/2021



3 Very positive Online Market performance

Gaming market turnover above last year, driven by Online segment. Online GGR above €2 bn.

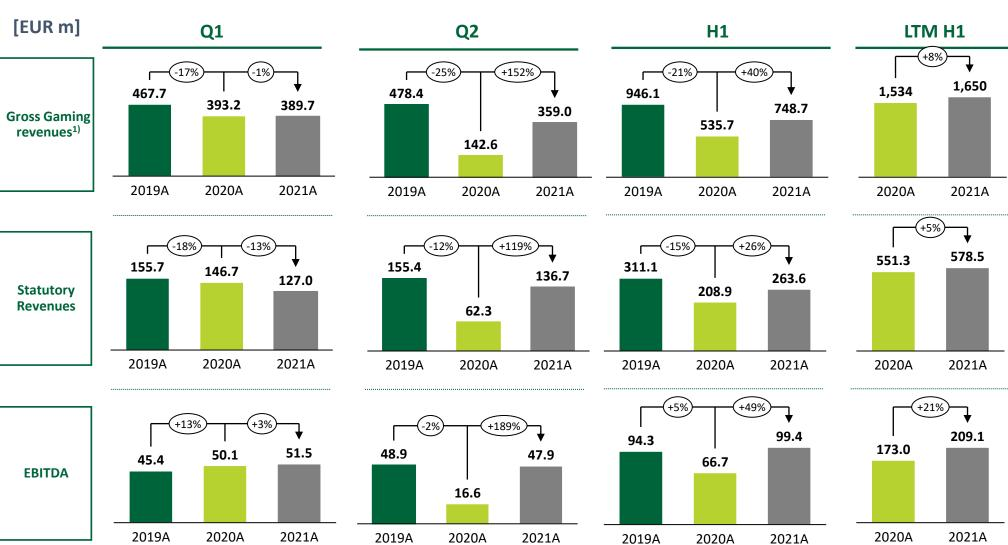


Key Achievements

- 1 Outstanding performance in the first semester
 - 2 Business resilient to lockdown restrictions
 - 3 Online market brand leadership reinforced
 - 4 International development successfully implemented
- 5 Strong commitment on business model sustainability




Outstanding performance in the first semester



1) Turnover net of payout and online bonus

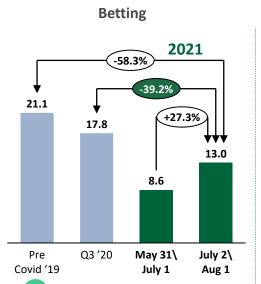


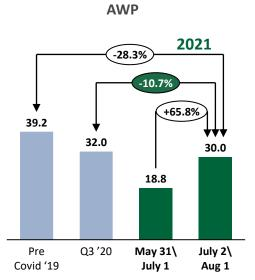
Business resilient to lockdown restrictions

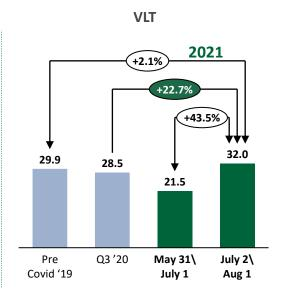


Progressive Retail netwotk reopening, according to Regions moving to "white areas".

Gross Gaming Revenues by segment [Avg week – EUR m]







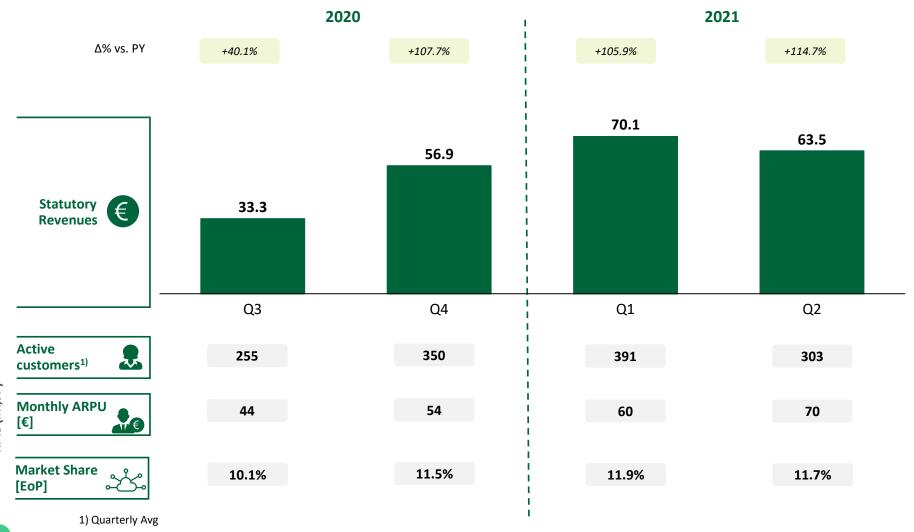
Highlights vs Q3 '20

- Betting impacted by the seasonality of sport events.
- AWP lower performance partially offset by lower Payout.
- VLT positive restart even if compared to pre-covid '19.



Online market brand leadership reinforced

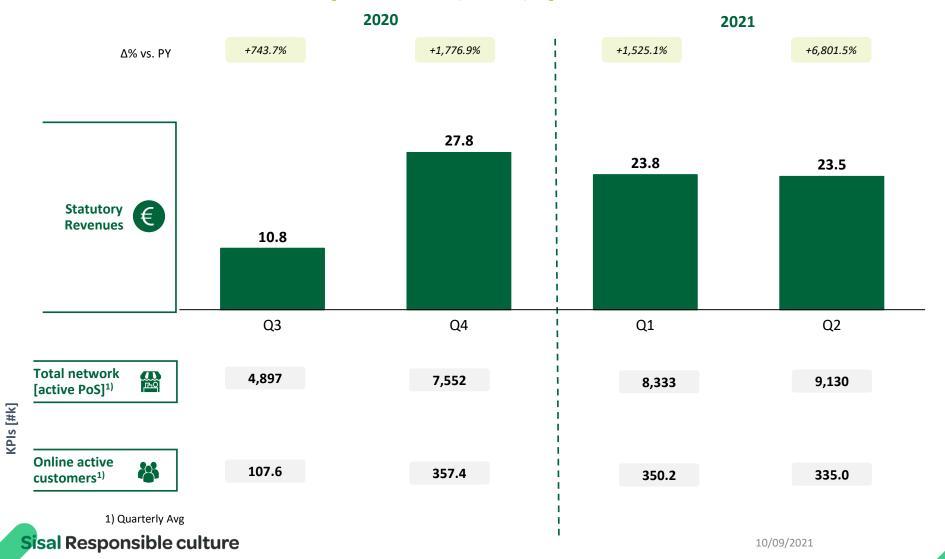
Online revenues & main KPIs [2021 M06 LTM; EUR m; %]





International development successfully implemented

International revenues & main KPIs [2021 M06 LTM; EUR m; %]





Strong commitment on business model sustainability

Vision	Our goals	Key Initiatives
The Leader in Responsible Gaming	ZERO PROBLEM GAMBLERS	 Problem Gambling researches on Retail & On Line Customer Base Online support for problem gamblers
An Innovative Sustainable Company	ZERO NET CARBON EMISSIONS	 Increased focus and resources dedicated to Environmental Sustainability
An Exemplary Employer of Choice	ZERO GENDER PAY GAP	 Gender Equality certification with Grant Thornton for Winning Women Institute

Agenda

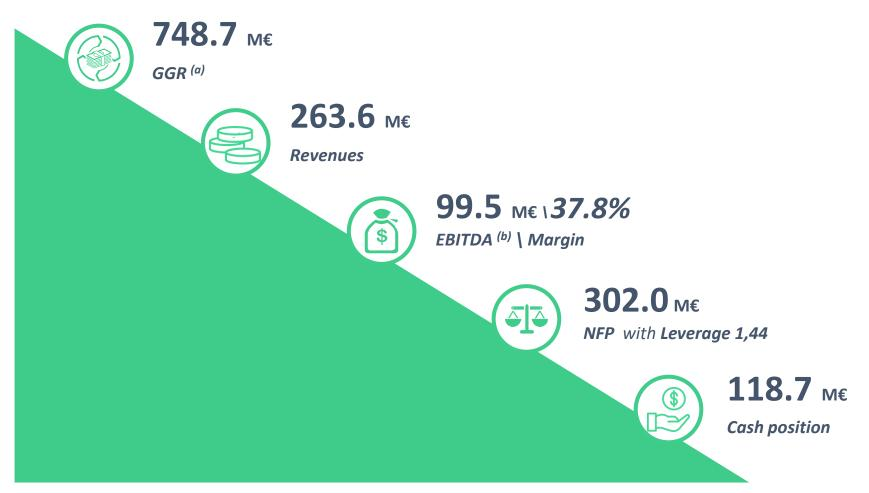
- Gaming Business Update
- **Financial Results**
- 3 Q&A



Financial Presentation

- Considering that, following the reorganization of the Banking & Payments Business occurred at the end 2019, the outstanding portion of Sisal Group's bond will be repaid with the cash flow generated by the Gaming business, this presentation focuses only on the Gaming Business performances and results.
- Moreover, starting from Q1 2020 and with the exception of the annual financial statements, the Sisal Group's consolidated financial statements only reported the results of the Gaming Business, while the investment in Mooney Group has been accounted for at cost. This approach allows the Sisal Group's bondholders to get a better and easier understanding of the Gaming Business's performances and results.
- Therefore, in this presentation the Consolidated Balance Sheet, the Cash Flow and the Consolidated Income Statement are only referred to the Gaming Business perimeter for both first six months 2021 and 2020.

Gaming Group Key Results 6M 2021

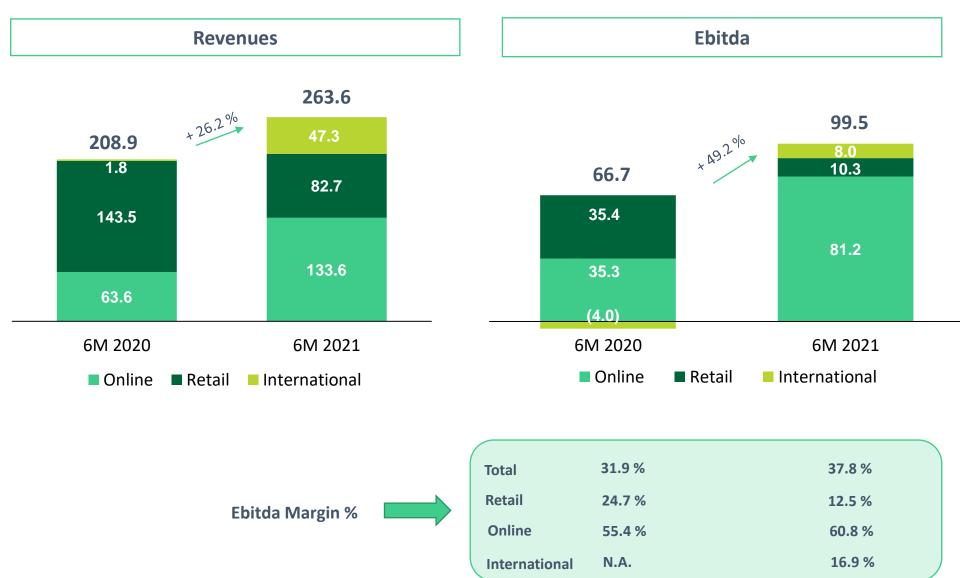


a) Gross gaming revenues (GGR) means Turnover net of payout and online bonus

b) EBITDA means the profit/(loss) for the year before income taxes, financial expense and income, share of profit/(loss) of equity-accounted companies, amortization, depreciation, impairment and impairment reversal of tangible and intangible. Additionally, EBITDA is calculated before IFRS 15 revenues adjustments, bad debt net allowance and income and expenses not considered as recurring.



Operating Segments Results Highlights - 6M 2021



GGR & Revenues: 6M 2021 vs 6M 2020



RETAIL	€M	Primary drivers	ONLINE	€M	Primary drivers	INTERN.	€M	Primary drivers
Gaming machines	(43.8)	 Negatively impacted by the Retail network lockdown due to restriction measures caused by Covid-19 pandemic. Very positive VLT performance recorded in June. 	Digital Games	31.1	 The growth was driven by the successful customers' acquisition strategy via SEO and by the effective 	Turkey	43.9	Positive performance in both retail and online channel after the launch of the Lottery business on August 1 st , 2020.
Lottery	15.8	 Positive performance thanks to volume growth and higher affiliation fees, partially mitigated by jackpot fall after May winning. 			Affiliation activities.	Spain	(0.2)	the performance was impacted by higher pay-out.
Sport Betting Virtual Races and Others	(22.5)	 Decrease due to the Retail network lockdown caused by Covid-19 restriction measures and by the introduction of the new Salvasport tax starting May 2020. 	Betting online & 38.9 virtual races		Benefitting from the shift of players spending from retail to online.	Morocco	1.8	 Positive performance mainly driven by the expansion of retail distribution network and higher Lottery's Super Jackpot.



Gaming Profitability: 6M 2021 vs 6M 2020

Ebitda (€ M)



RETAIL	ONLINE	INTERNATIONAL
• Mainly due to the Retail network lockdown due to restriction measures caused by Covid-19 pandemic, partially offset by the positive Lottery performance driven by higher Jackpot level and the positive contribution of affiliation fees.	• Mainly driven by the top line growth.	 Positive performance in Turkey, in spite of Covid-19 restrictions, fully incremental in comparison with first semester of 2020. Positive performance in Morocco thanks to retail distribution network enlargement and the Lottery's higher Super Jackpot. Spanish business negatively impacted by higher pay-out.



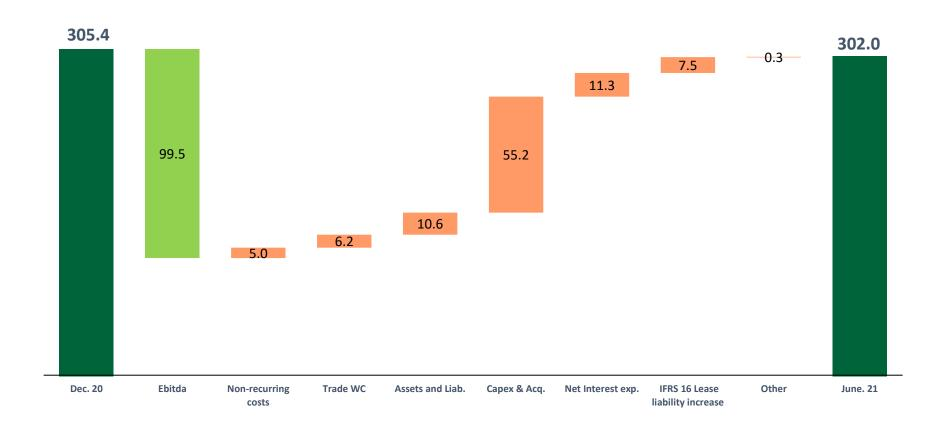
Gaming Cash Flow – 6M 2021 vs 6M 2020

(€m)	6M 2021	6M 2020
Ebitda	99.5	66.7
Non cash items	0.5	(0.2)
Non-recurring costs	(5.0)	(6.7)
Change in trade W/C	(6.2)	(42.7)
Change in other assets and liabilities	(10.6)	25.5
Capex and acquisition	(55.2)	(69.1)
Net Interests paid	(11.5)	(12.1)
IFRS 16 rental increase/(decrease of the year)	(12.3)	(6.3)
Proceeds/(repayments) of loans	(2.8)	109.4
Financial assets	(24.3)	0.0
Capital Increases attributable to the group	0.0	4.4
Total	(27.9)	68.9
Cash at the beginning of the period	146.6	102.5
Cash at the end of the period	118.7	171.4

- Non-recurring costs: Mainly related to UKNL tender, Covid-19 related costs and reorganization;
- ■Trade working capital: mainly related to increase in trade receivables due to Retail Network reopening and lower trade payables.
- Other assets and liabilities: payment of gaming machines taxes (PREU) postponed from 2020; decrease of NTGN liabilities related to tax, concession fees and winnings; collection of security deposit towards ADM.
- Capex: mainly related to investments in equipment for terminals required by the new NTNG concession, and to intangible assets mostly related to software developments.
- Net interests paid: refers to interests paid in the period mainly related to the Senior Secured Notes of € 275m and ssRCF.
- Leasing reimbursement: repayment of financial liabilities recognized in application of the IFRS 16 accounting standard.
- Proceeds/(repayments) of loans: repayment of the loan granted by the minority Turkish shareholder Şans Digital.
- Financial assets: required by the Banks to issue the bank surety asked by ADM in relation to the dispute for NTNG Concession for the pending requirements for "communication and information" commitment.

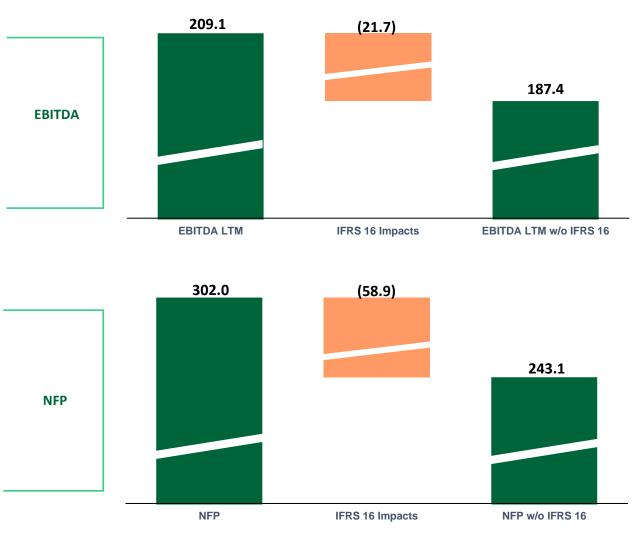


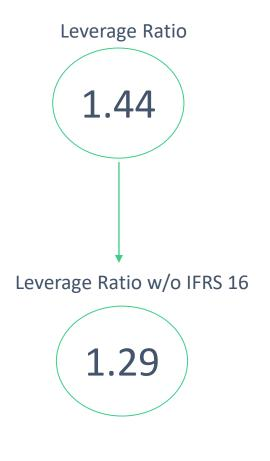
Net Financial Position Bridge - 6M 2021 (€ M)



Leverage Ratios

[EUR m]







Gaming Consolidated Income Statement – 6M 2021

Figures in € M

Income Statement	6M 2021	6M 2020	% Change
Revenues	194.5	158.6	22.6%
Fixed odd betting income	68.1	49.4	37.9%
Other revenues and income	1.0	0.9	11.1%
Total revenues and Income	263.6	208.9	26.2%
Ebitda ^(a)	99.5	66.7	49.2%
Margin (%)	37.7%	31.9%	
Ebit Adj ^(b)	31.5	(0.5)	> 100%
Margin (%)	11.9%	-0.2%	

a) EBITDA means the profit/(loss) for the year before income taxes, financial expense and income, share of profit/(loss) of equity-accounted companies, amortization, depreciation, impairment and impairment reversal of tangible and intangible. Additionally, EBITDA is calculated before IFRS 15 revenues adjustments, bad debt net allowance and income and expenses not considered as recurring.

b) EBIT Adj. means the profit/(loss) for the year before income taxes, financial expense and income, share of profit/(loss) of equity-accounted companies. Additionally Ebit Adj is calculated before income and expenses not considered as recurring.



Gaming Consolidated Balance Sheet – 6M 2021

Figures in € M

Balance Sheet	6M 2021	12M 2020
Non-Current Assets	864.6	879.3
Goodwill	261.0	261.0
Net Working Capital/Other	(75.3)	(99.7)
Total assets	1,050.3	1,040.5
Net Financial Position	302.0	305.4
Total Equity	748.3	735.1
Total Liabilities and Equity	1,050.3	1,040.5

Agenda

- Gaming Business Update
- 2 Financial Results
- 3 Q&A

Thanks